Allan Hancock College: Our Students and the Community Presentation to the Allan Hancock New Full-Time Faculty

Paul Murphy, Ph.D. Vice President Institutional Effectiveness





Today's Presentation

- What is Institutional Effectiveness?
- The Community
- Current Trends and Challenges



Institutional Effectiveness at AHC

- Institutional Research
 - Ongoing reports (Fact Book)
 - Grant development and evaluation
 - Plan development and evaluation (eg., Student Equity)
 - Surveys of students and staff
- Support to advance processes and innovations (eg., acceleration, multiple measures)
- Institutional Planning. Ensure integrated planning that supports the college mission.
- Program Review. For quality improvement & integrated planning.
- Enrollment Management
- Accountability



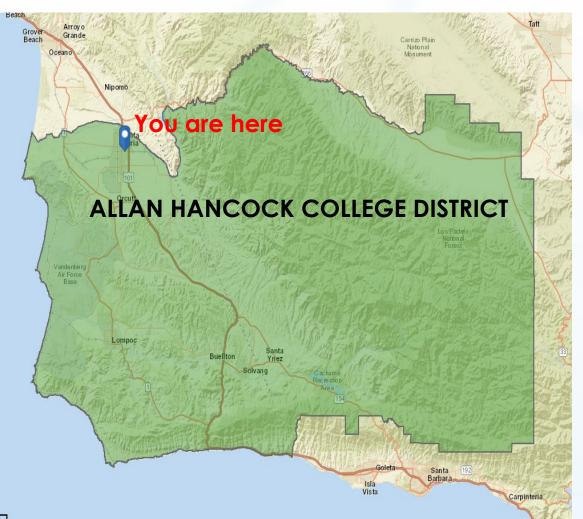
Where to Find Us

 <u>http://www.hancockcollege.edu/institutional_effectiven</u> <u>ess/index.php#contact</u>



The Community

Allan Hancock College serves a community that comprises primarily northern Santa Barbara County and southern San Luis Obispo County. Within the northern Santa Barbara region there is considerable geographic variation in population size, race/ethnicity, and SES. The areas of Santa Maria and Guadalupe have experienced the largest percent growth, with Santa Maria also showing the largest m absolute increase in population from 2000 to 2010.





Historical Population Data

Santa Barbara County Jurisdictions, Total Population

County/City	April 1, 2000	April 1, 2010	Change	% Change
Santa Barbara County	399,347	423,895	24,548	6%
Buellton	3,828	4,828	1,000	26%
Carpinteria	14,914	13,040	-1,154	-8%
Goleta (1)	28,788	29,888	1,100	4%
Guadalupe	5,659	7,080	1,421	25%
Lompoc	41,103	42,434	1,331	3%
Santa Barbara	89,600	88,410	-1,190	-1%
Santa Maria	77,423	99,553	22,130	29%
Solvang	5,332	5,245	-87	-2%
Unincorporated	133,420	133,417	-3	0%

(1) City incorporated after 2000 Census. 2000 Census data not available, however an estimate from the City of Goleta is substituted *Source: Santa Barbara County Association of Government: Regional Growth Forecast 2010-2040*

Unincorporated Places Population Change from 2000 to 2010

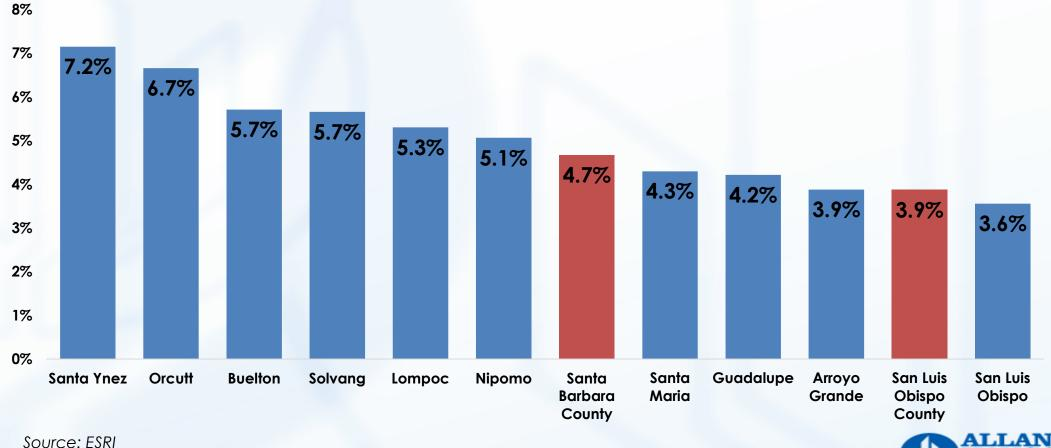
Unincorporated Place	Total Population		Change, 2000-2010	
	2000	2010	Number	Percent
Los Alamos	1,372	1,890	518	38%
Mission Hills	3,142	3,576	434	14%
Orcutt	28,830	28,905	75	0%
Santa Ynez	4,584	4,418	(166)	-4%
Vandenberg AFB	6,151	3,338	(2,813)	-46%
Vandenberg Village	5,802	6,497	695	12%



Source: Santa Barbara County Association of Government: Regional Growth Forecast 2010-2040

Service Area Cities and Towns Projections

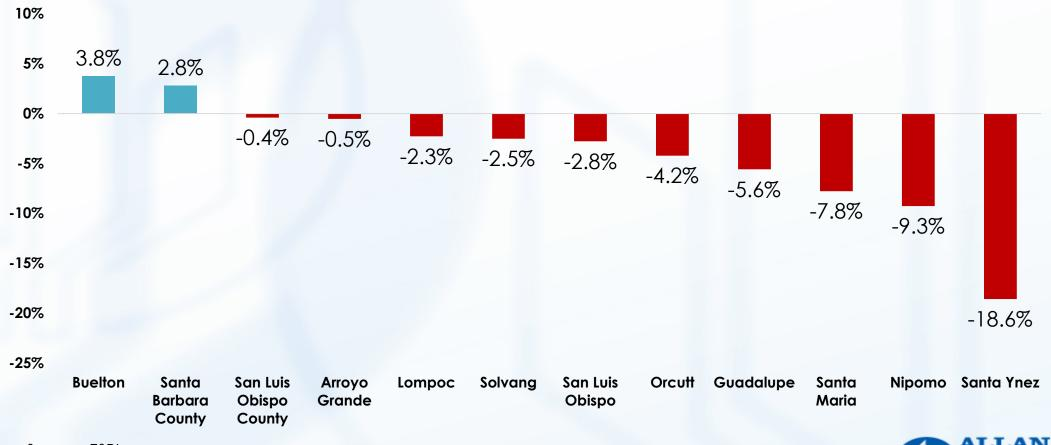
Projected Population Growth All Ages (2016-2021)



ALLAN HANCOCK COLLEGE Start here. Go anywhere.

Service Area Cities and Towns Projections

Projected Population Growth Ages 18-24 (2016-2021)



Start here. Go anywhere.

Source: ESRI

Challenges?

• What do you think are biggest challenges for California Community Colleges?



Challenges?

Student Completion Budgets/Enrollments



Completion Challenge: Students are ...

Taking too much time



Taking too many units



Spending too much money





What is the participation among first-time college students?

38% Full-Time Students

%

%

17 Average Number of Degree-Applicable Units Attempted in Year One

72 College-Level Course Success Rate

71 Persistence from Term 1 to Term 2



What are the completion rates of math and English among first-time college students?

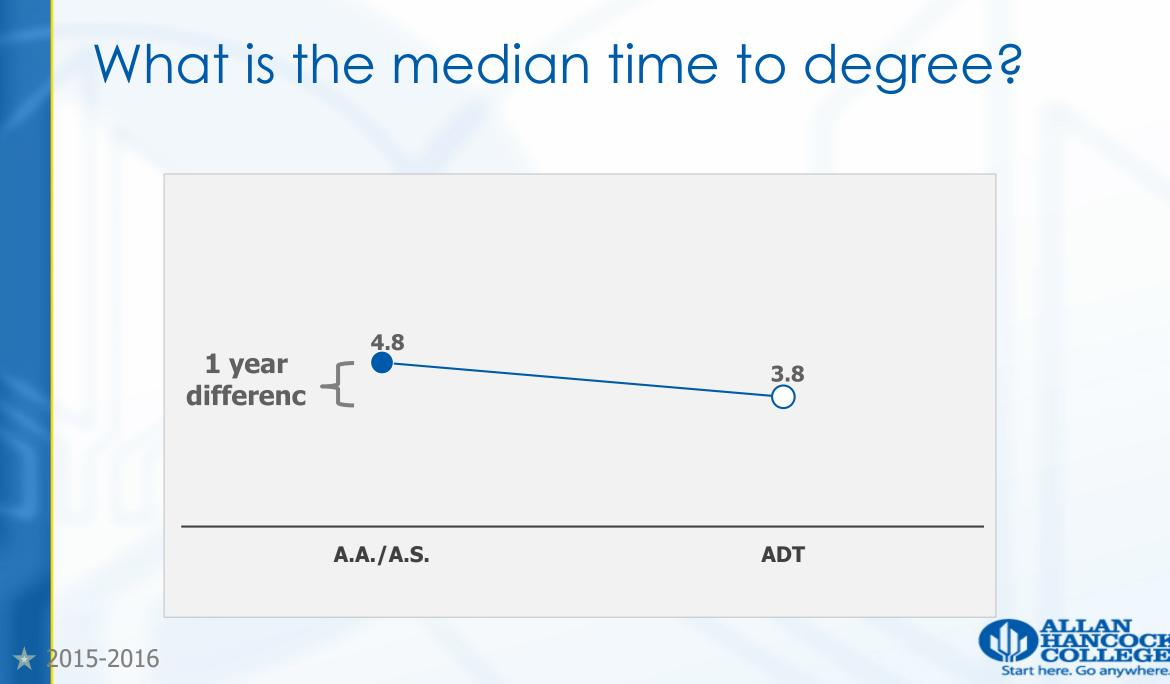
13% Successfully Completed Transfer-Level Math in Year One

26% Successfully Completed Transfer-Level English in Year One

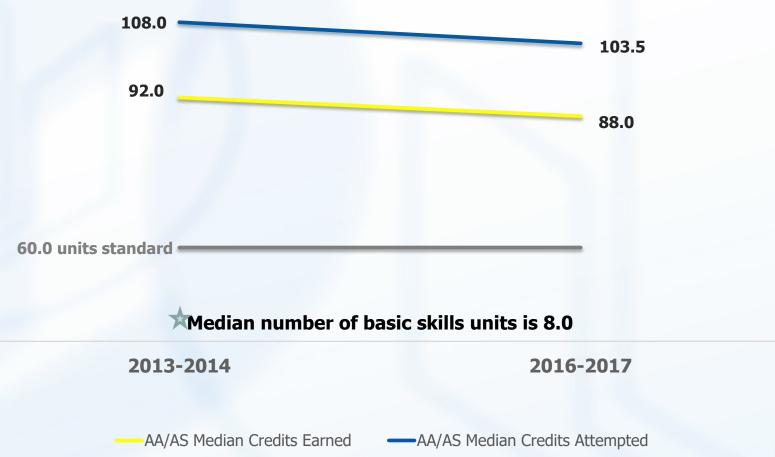
9% Successfully Completed Both Transfer-Level English and Math in Year One



2015-2016



What is the median number of units earned or attempted?





What is the median time to transfer?

For those who earned a

two-year degree

CSU

UC OOO 4.5

OOS @ @ @ @ @ @ @ @ @ 0.1

For those who did not earn a two-year degree



Budget/Enrollment Challenges

- State funding traditionally based on student contact hours
- New funding formula continues to emphasis student contact hours but adds student completions:
 - Degrees and Certificates
 - Completion of transfer level math and English
 - Transfer
 - Attainment of regional living wage



Allan Hancock Student Profile: Total Headcount

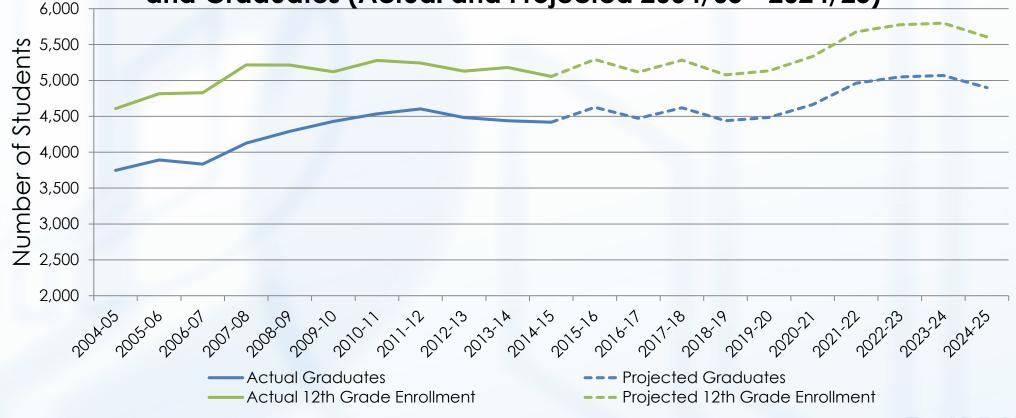


What do you think happened in 2017-18?



County 12th Grade Enrollment

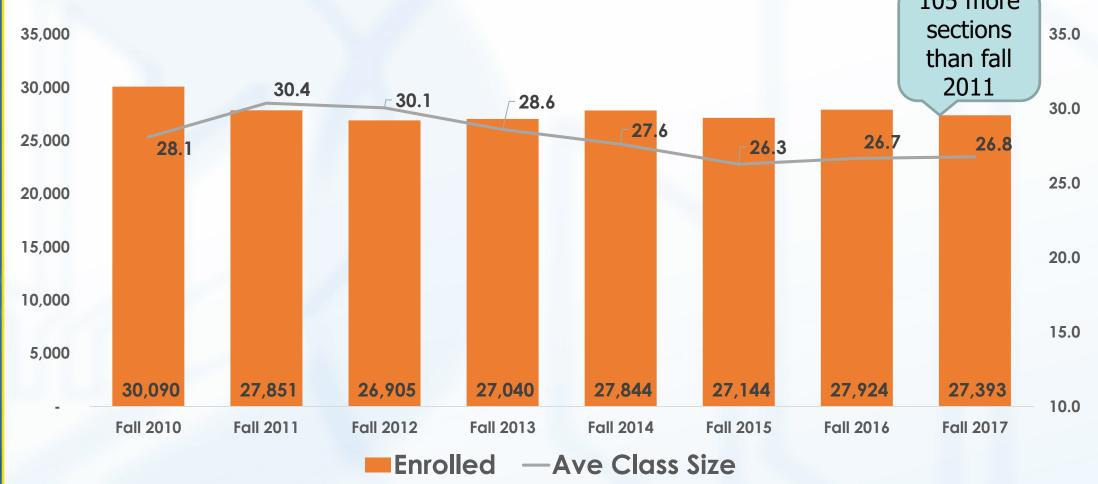
Santa Barbara County Public High School 12th Grade Enrollment and Graduates (Actual and Projected 2004/05 - 2024/25)



ALLAN HANCOCK COLLEGE Start here. Go anywhere.

Source: California Department of Education

College Credit Enrollment and Average Class Size





Current Status

 50% increase in first-time high school grads (15% of our enrollment)

10% decline in 85% of our enrollment

5% decline in headcount




Enrollment Management

- What is it?
- Why?
- What average class size is "breakeven"?



Being Community Supported is a Public Trust



35 students/class \$285/student 30 students/class \$300/student

20 students/class \$500/student





How Does Productivity Impact Budget?

- Productivity and efficiency are often used interchangeably
- Higher productivity means more students served per FTEF
- Lower productivity means fewer students are served per FTEF
- Type of class, discipline, facilities, etc. ... have to be considered in evaluating productivity
- The district may set a college productivity target, <u>some</u> <u>departments and disciplines will be above the</u> <u>college-wide target and some will be below</u>



Thank You

Questions?

