

WHAT'S OLD









- · Placement tests that didn't do a very good job of properly placing students into the math and English classes right for them. That's old!
- Semester after semester of below-college-level math and English courses that delayed students from reaching their graduation and transfer goals. That's old!
- Math & English courses that didn't give students enough time with their instructors to really help them succeed. That's old!

- No more placement test for math and English. Almost all students are now placed directly into college and transfer-level courses, making it faster to complete your graduation and transfer goals.
- More classroom support is now available for your math and English classes. These classes offer additional one-on-one and small group learning with faculty. These "supplemental" courses are required for some students (based on high school gpa) but are open to all students.
- Taking math and English right away as you enter college for the first time or are returning back to college is key to your success. Our aim is to support students in successfully passing college-level math and English in your first year.





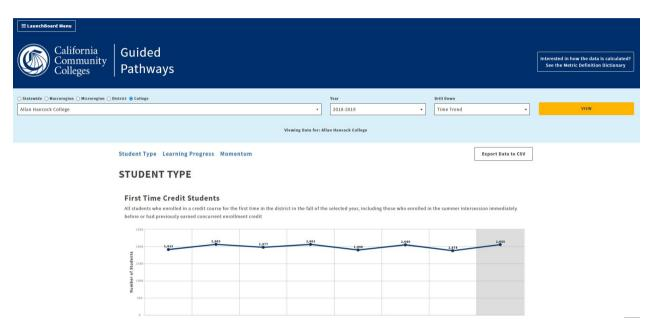
State Dashboards



Examine the outcomes of California community college students

Make a starting selection and click your student journey type

Statewide Macroregion Microregion District College Allan Hancock College All Students





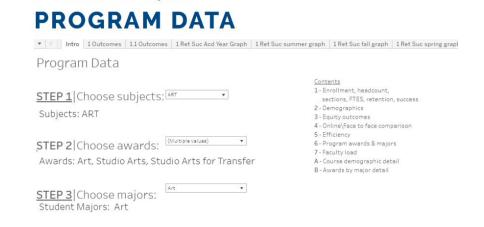
Institutional Effectiveness Dashboards

AHC EQUITY

Percentage Point Gap to Percentage Point Gap Modified

Allan Hancock College Equity Dashboard

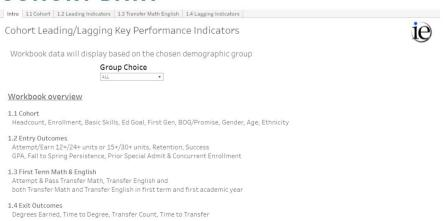
Choose an equity outcome on the right to begin. Each outcome has over 20 demographic groups that can be used for dissagregation of the data. **EQUITY OUTCOMES** This dashboard uses the percentage point gap (PPG) modified method to calculate equity. Typically any subgroup with a PPG of -3.0% or less is not at equity and will be highlighted Retention & Success in red. To learn more about the methodology and definition of PPG use the links below. Return to the 'Get Started' screen when you want to choose a different equity outcome Time to Transfer Math to investigate. **GET STARTED** Time to Transfer English Time to Math&English Time to Degree CCCCO Time to Transfer Percentage Point Gap Methodology Time to 15 Units Time to 30 Units WHAT IS PERCENTAGE POINT GAP? Time to 60 Units Comparison:



Institutional Effectiveness AHC Program Data: https://www.hancockcollege.edu/ie/programdata.php

COHORT DATA

Home / Institutional Effectiveness / Program Data



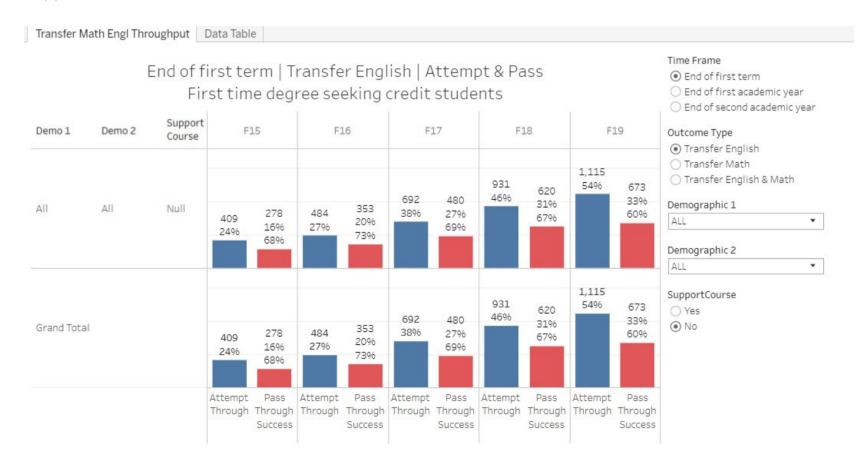


Institutional Effectiveness Dashboards

Support Course and GPA bands









Institutional Effectiveness Definitions

This data is complicated!

- Pay attention to timeframes
- Student types
- Subject
- Support or no support
- GPA bands

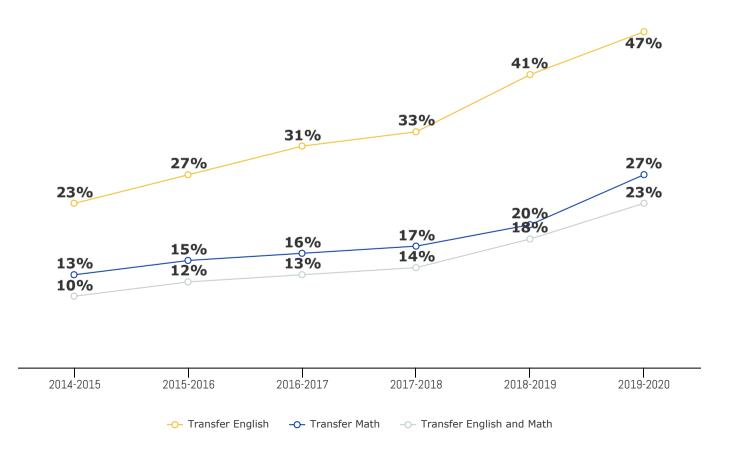






Historical Data: First Time Credit Students at Allan Hancock College

Among first-time credit students, the proportion who completed transfer-level math and/or English in two primary terms



More first-time credit students are completing math and English in two primary terms since AHC changed placement rules and offered accelerated and supplemental courses.

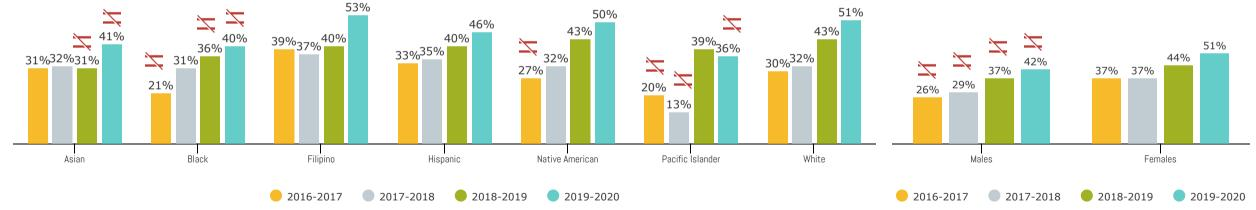
AB 705 - Disproportinate Impact





Historical: First-time credit students completion of English in two primary terms










While all groups have increased completion rates overtime, Asians, Blacks, Pacific Islanders and Male students all continue to be disproportionately impacted.

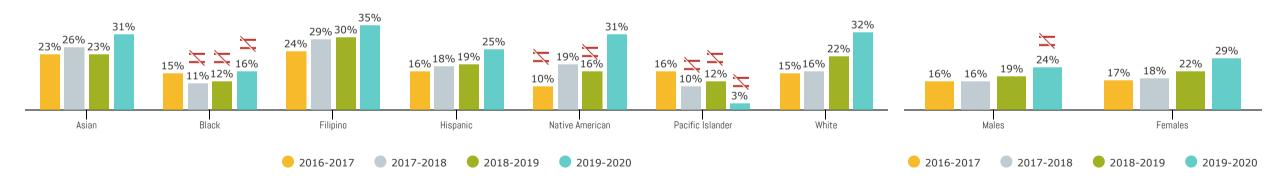
AB 705 - Disproportinate Impact





Historical: First-time credit students completion of math in two primary terms









While all groups have increased completion rates overtime, Blacks and Pacific Islanders are consistently disproportionately impacted. Male students were significantly impacted in 2019-2020.

AB 705 - Disproportinate Impact





Historical: First-time credit students completion of math and English in two primary terms









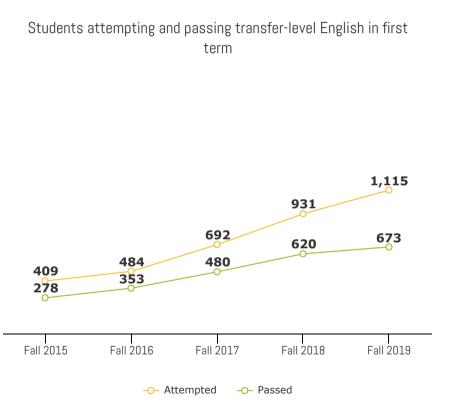
While all groups have increased completion rates overtime, Blacks and Pacific Islanders are consistently disproportionately impacted for completion of both math and English in two primary terms. Male students were significantly impacted in 2019-2020.

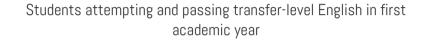


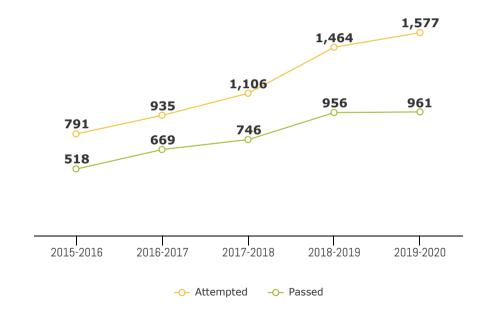


Historical: First-Time, Degree/Transfer Seeking, Credit Students











More first-time students are attempting and passing English 101 in their first term and their first academic year.

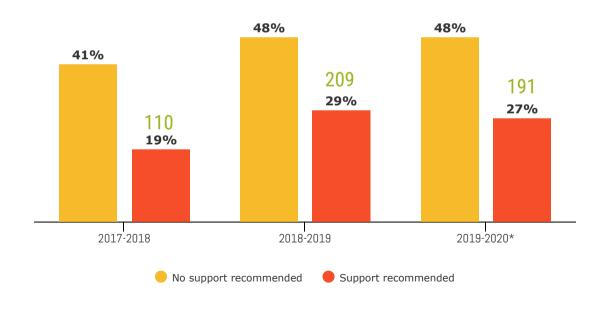




Historical: First-Time, Degree/Transfer Seeking, Credit Students



Academic year throughput rate for transfer-level English based on high school placement data





The throughput rate for lower GPA band students has increased from 19% to 27%. We nearly doubled the number of students in this lower band the last two years.

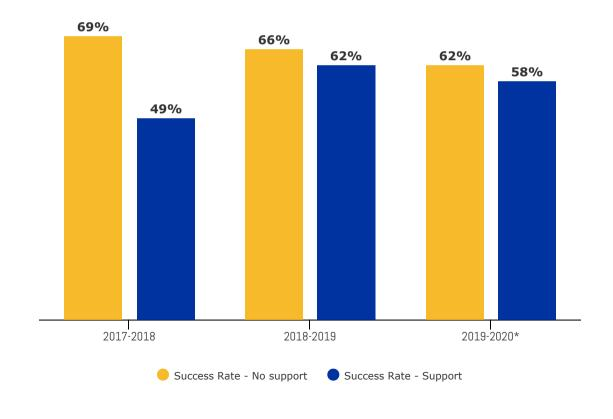




Historical: First-Time, Degree/Transfer Seeking, Credit Students



Success rates in transfer-level English




1

The success rate for students in English 101 with no support is similiar to the success rate with support over the last two years.





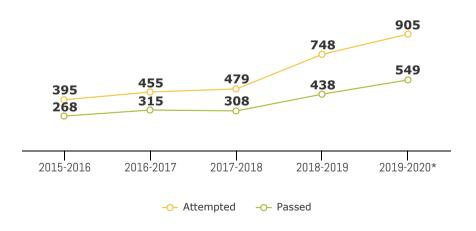
Historical: First-Time, Degree/Transfer Seeking, Credit Students



Students attempting and passing transfer-level math in first term

Students attempting and passing transfer-level math in first academic year







More students are attempting and passing transfer-level math in the first term and the first year.

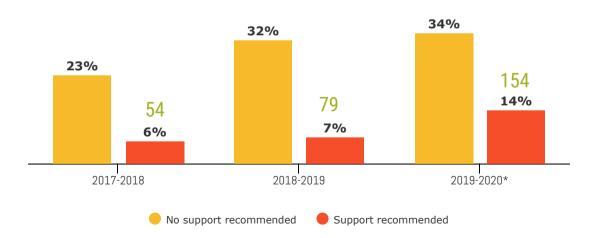


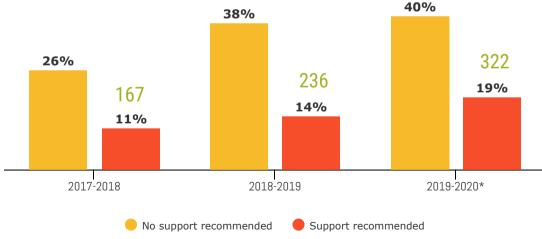


Historical: First-Time, Degree/Transfer Seeking, Credit Students



Academic year throughput rate for transfer-level B-STEM based on high school placement data








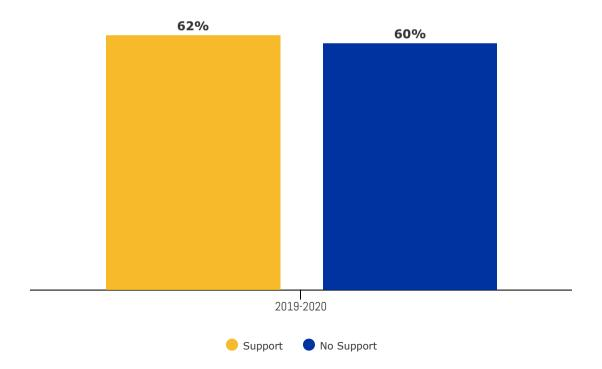
The throughput rates about doubled in the last few years for students in the lowest GPA bands.



Historical: First-Time, Degree/Transfer Seeking, Credit Students



Success rate for transfer-level math



Resources: Institutional Effectiveness



Questions

